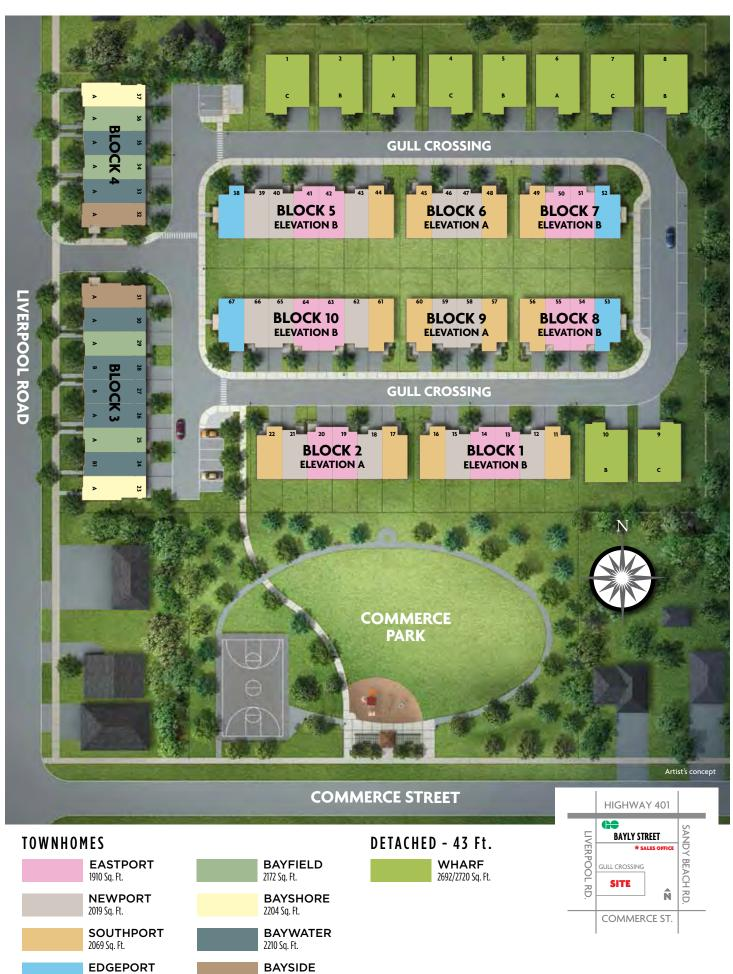
## TOWNS & SINGLES









MADISON

2215 Sq. Ft.

2155 Sq. Ft.

Site plan is not to scale and is artist's concept only. Site plan is subject to approval by applicable authorities and the purchaser agrees to accept any changes. Dimensions, sizes, road patterns, park and landscaping are proposed and approximate and may vary from finished community. All details are subject to change without notice. E. & O.E., June 2017.

madisongroup.ca | 905.839.0038 |

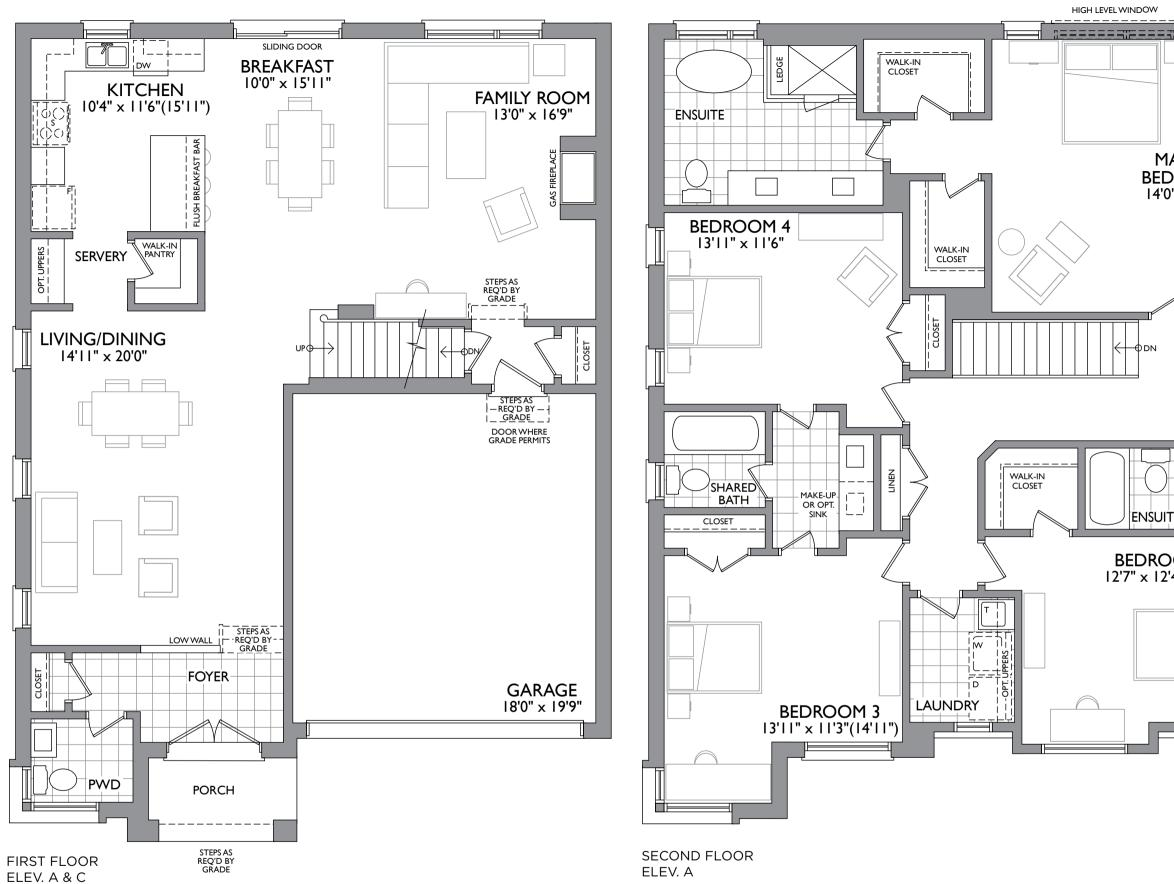
Ø

 $( \bigcirc )$ 

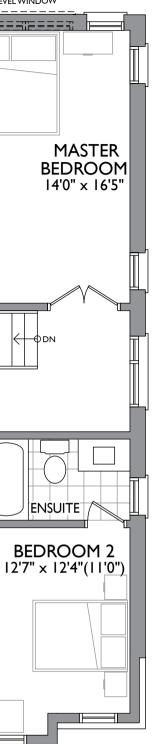
 $\Box$ 

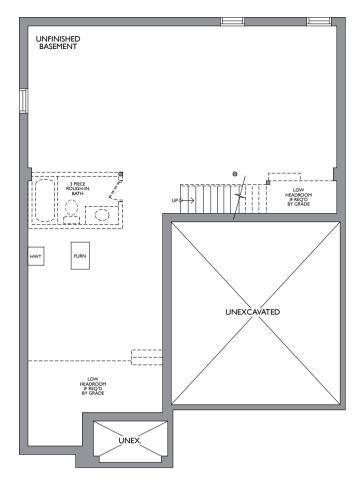
## WHARF A AVAILABLE ON LOTS 3 AND 6

2,720 SQ.FT.









BASEMENT



Dimensions, materials, specifications, structural elements and floorplans are subject to change without notice. Actual usable floor space may vary from the stated floor area. Layout shown may be the reverse of the unit purchased. Exterior elevation and site plan are subject to approval by applicable authorities and the purchaser agrees to accept any change. The size and location of windows, mullions, exterior doors, patios and/or balconies are subject to change and may vary depending on unit location within the project. Furniture is displayed for illustration purposes only and does not necessarily reflect the electrical plan of the unit. All illustrations are artist's concept only. E. & O., June 2017